



Circle all of the compound words below.

table school sailboat mother basketball horrible doghouse birthday strawberry railroad teacher pencil bookstore backpack Australia airplane

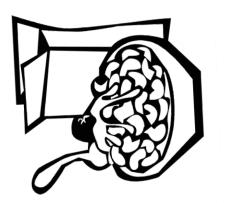
# Fill in the blank with the correct vocabulary word.

INVISIDIE CAVILY	elevator	rerrible
1. The		took me upstairs.
2. The dentist said I have a		in my tooth.
3. Everything went wrong so Alexander had a	er had a	
4. No one can see me because I am		


day.


## Circle the correct answer choice.

- 5. What happened when Alexander woke up?
- A. He woke up with a cold.
- B. He had gum in his hair.
- C. He realized he slept in too late.
- What did Alexander find in his breakfast cereal box?
- A. a Corvette Sting Ray car kit
- B. a Junior Undercover Agent code ring
- C. breakfast cereal



- 7. What did Alexander draw at school?
- A. an invisible castle
- B. a sailboat
- C. his family
- Whose mother forgot his dessert in his lunch?
- A. Albert's
- B. Alexander's
- C. Philip Parker's
- What did the dentist find?
- A. Each of the kids had a cavity.
- B. None of the kids had a cavity.
- C. Only Alexander had a cavity.
- Why didn't Alexander get blue shoes with red stripes?
- The store was sold out.
- B. He didn't want that color.
- C. They didn't have his size.
- 11. Which of these does Alexander not hate?
- A. his railroad train pajamas
- B. cartoons on TV
- C. lima beans
- When Alexander went to bed...
- A. ...his cat hopped in bed with him.
- B. ...he read a bedtime story with his mom.
- C. ...his Mickey Mouse nightlight went out.
- Why was it such a terrible, horrible, no good, very bad day for Alexander?







#### Making Predictions

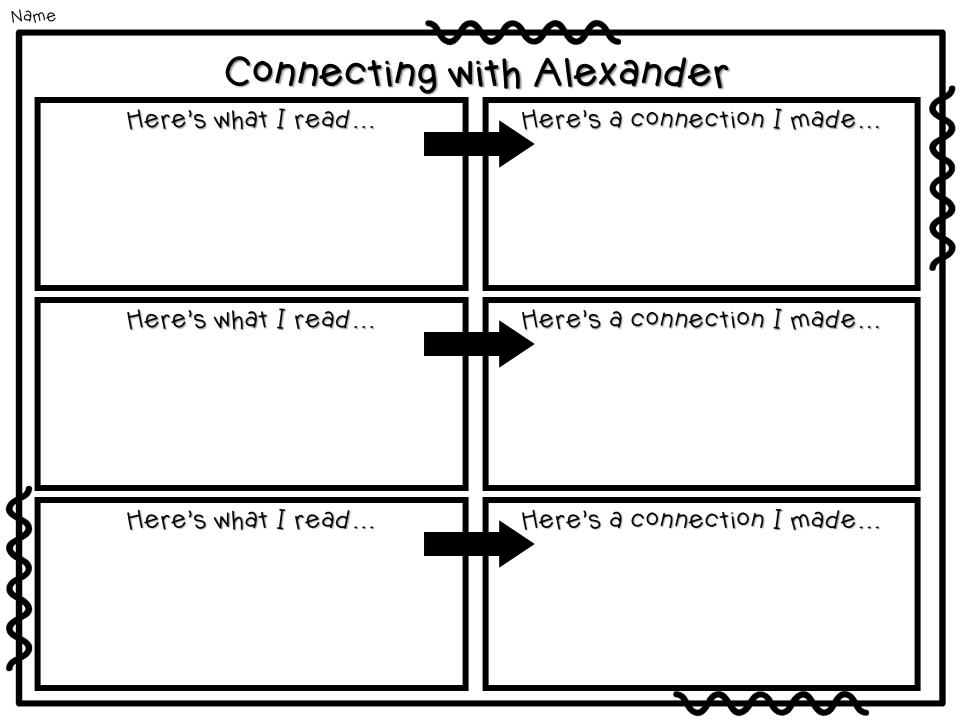
Name\_\_\_\_

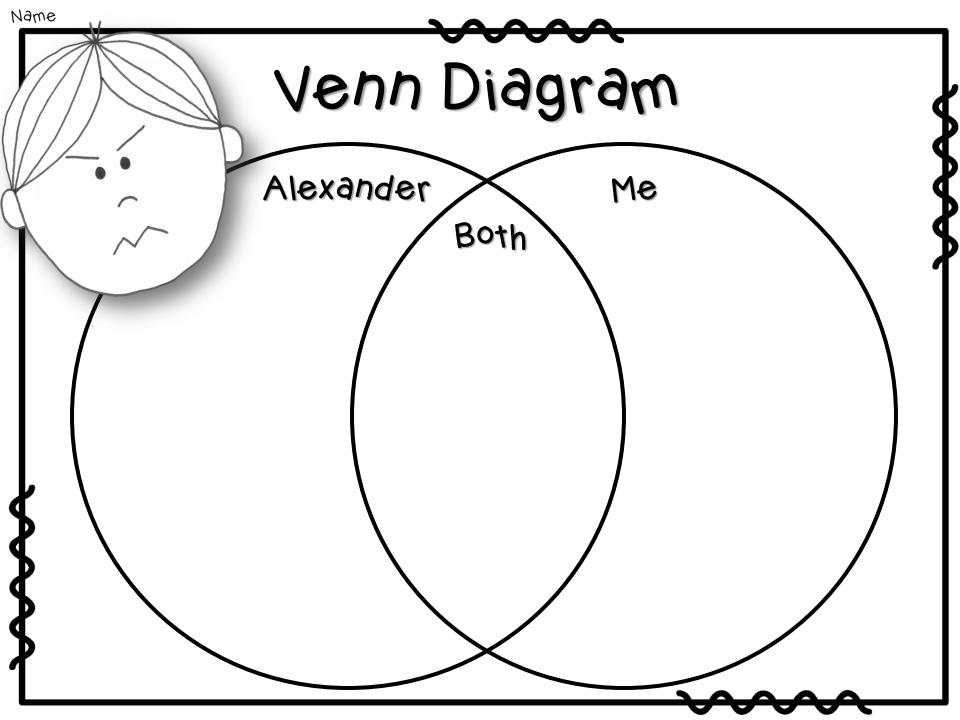
For Alexander and the Terrible, Horrible, No Good, Very Bad Day

Prediction 1

Prediction 2	

Prediction 3







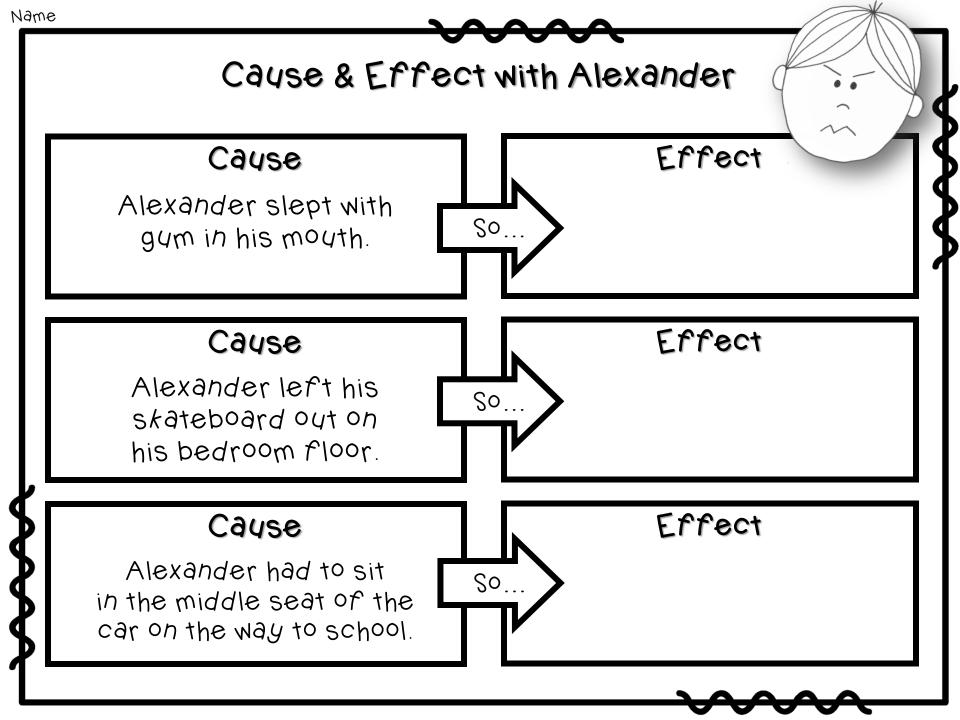
Name	<del></del>	
•	Terrible, Horrible, No God	
Beginning	Middle	End

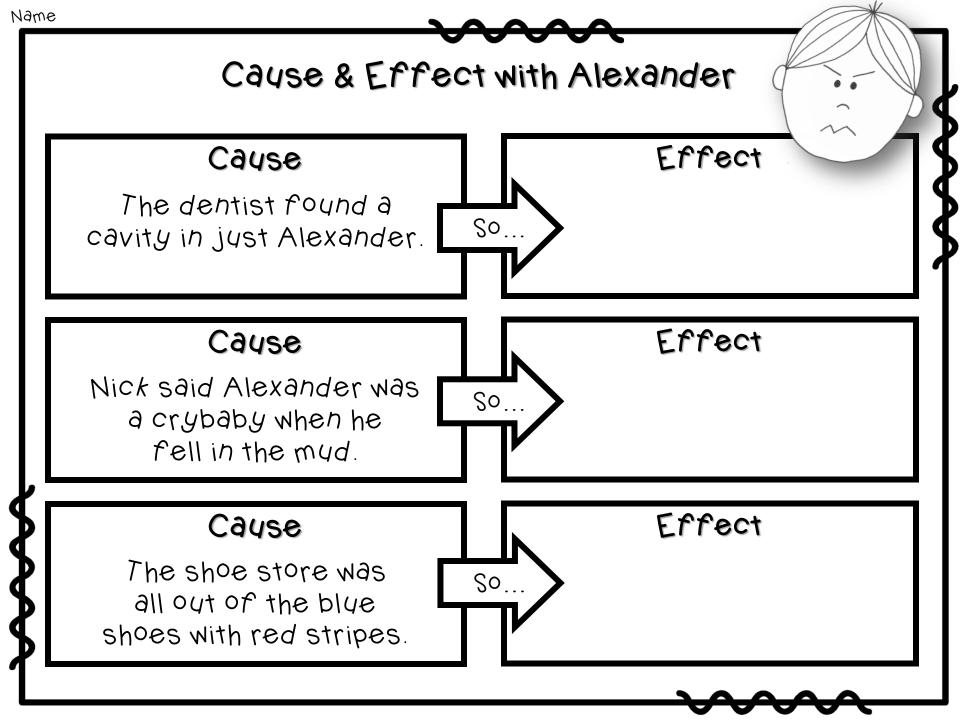
Name				100				
	M a	k	in	g 1	W (	rd	S	
	1, 2 or 3 letters			etters			ers or m	ore
-								
<b>∳</b>								
<b>}</b>  -								
F	4 1 F	•	X	Α	N	D	F	R

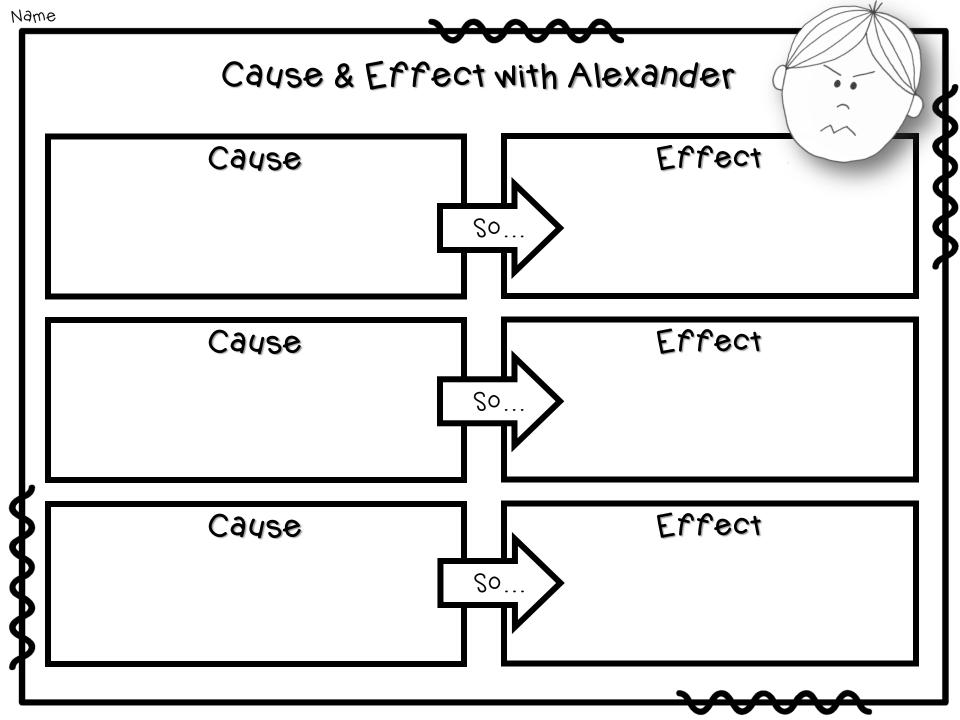
Name									
	Ma	ki	n g	W	0	r	d s	5	
	1, 2 or 3 letters		4 lette					s or mo	re
					-				
					-   -				
					-     .				
					-     .				
<b>⋠</b> I∶					-     · -     .				
<b>{</b>  }					-				
≸I-					-     .				
L					<u></u>		<del>~</del>	<b>~~</b>	
	1 F R	Y	R	Α		)	D	Α	Υ









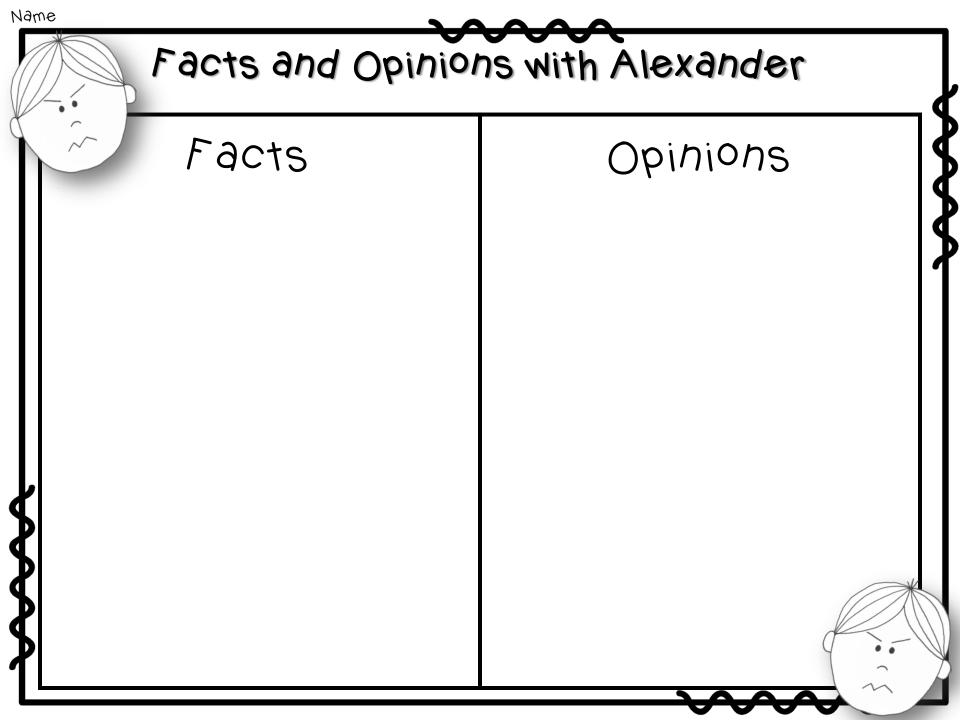













#### Fact & Opinion

Read each sentence. Glue it to the correct column on the sorting page.

Alexander was in a very grouchy mood.	Alexander woke up with gum in his hair.
Phillip Parker had a delicious dessert in his lunch.	Alexander's night light went out.
Alexander drew an invisible castle.	Dr. Fields is the best dentist around.
Blue shoes with red stripes are the coolest.	There was no prize in Alexander's cereal box.
Dr. Fields found a cavity in just Alexander.	Lima beans do not taste very good.



skateboard	dentist	castle	undercover	cereal	carsick
sailboat	dessert	sixteen	terrible	strawberry	counting
office	because	cartoons	cupcakes	pajamas	downstairs
crybaby	horrible	marble	anymore	sneakers	railroad

-	skateboard	dentist	castle	undercover	cereal	carsick
	sailboat	dessert	sixteen	terrible	strawberry	counting
J	office	because	cartoons	cupcakes	pajamas	downstairs
)	crybaby	horrible	marble	anymore	sneakers	railroad

#### ABC Order


#### Put these words in ABC order:


horrible castle Australia terrible cereal skateboard dentist sneakers pajamas dessert undercover marble

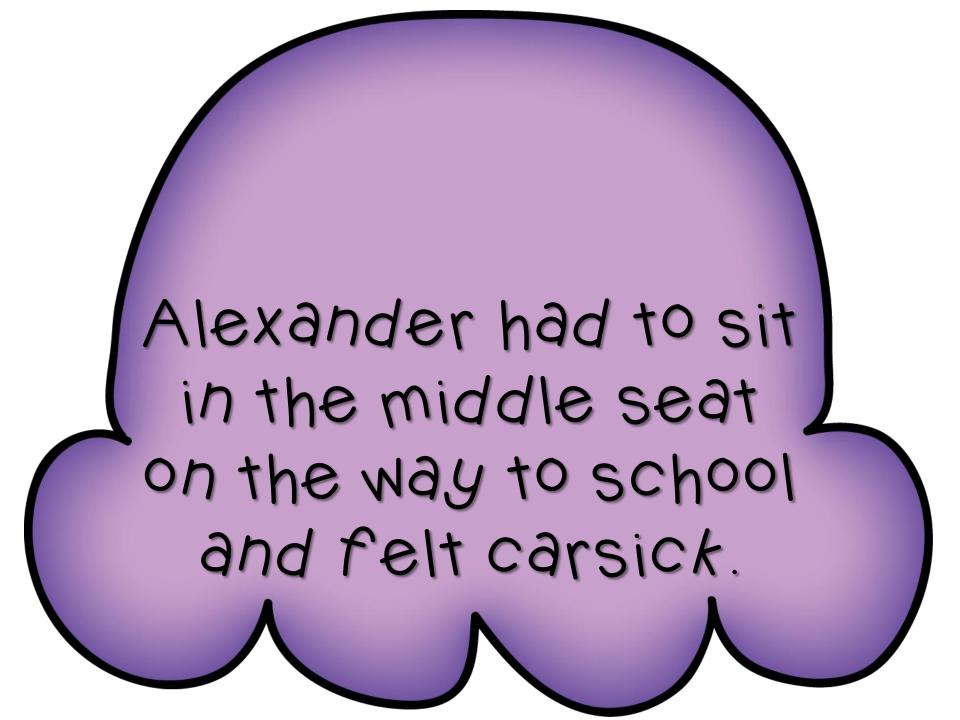



1.					 
2.					
3.				 	 
4.					
5.					
6.					
7.					
8.					
9.					
10.					
11.					 
12.					


Print the ice cream scoops and cone on pages 24-35 on cardstock, laminate, and cut. Use these to sequence the story as a whole group, during small group time, or as a center. Then, students can sequence the story independently using page 36.




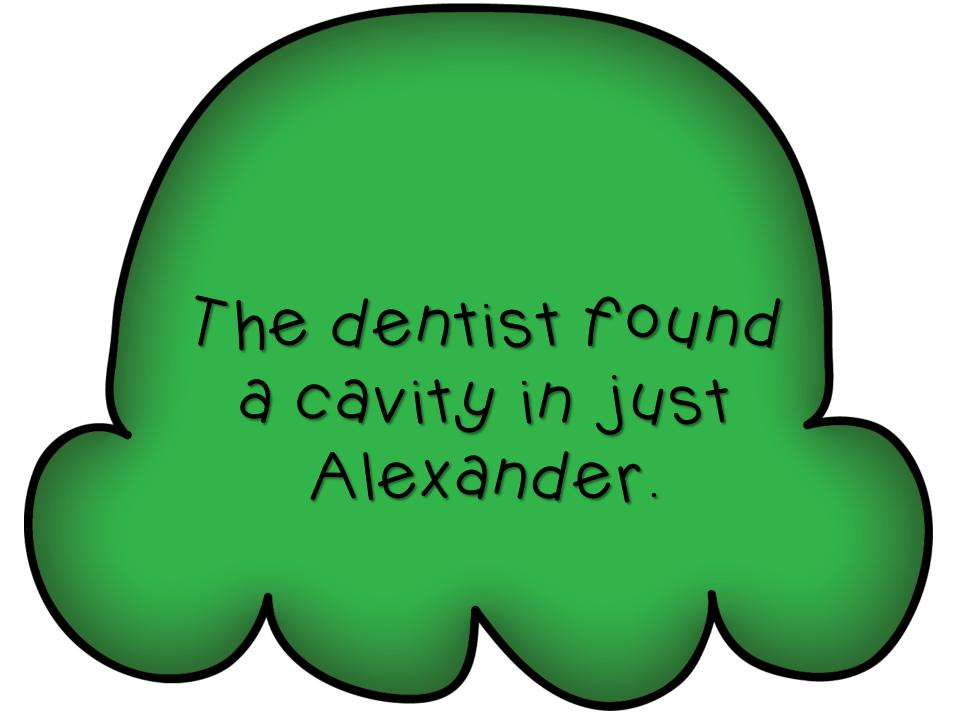











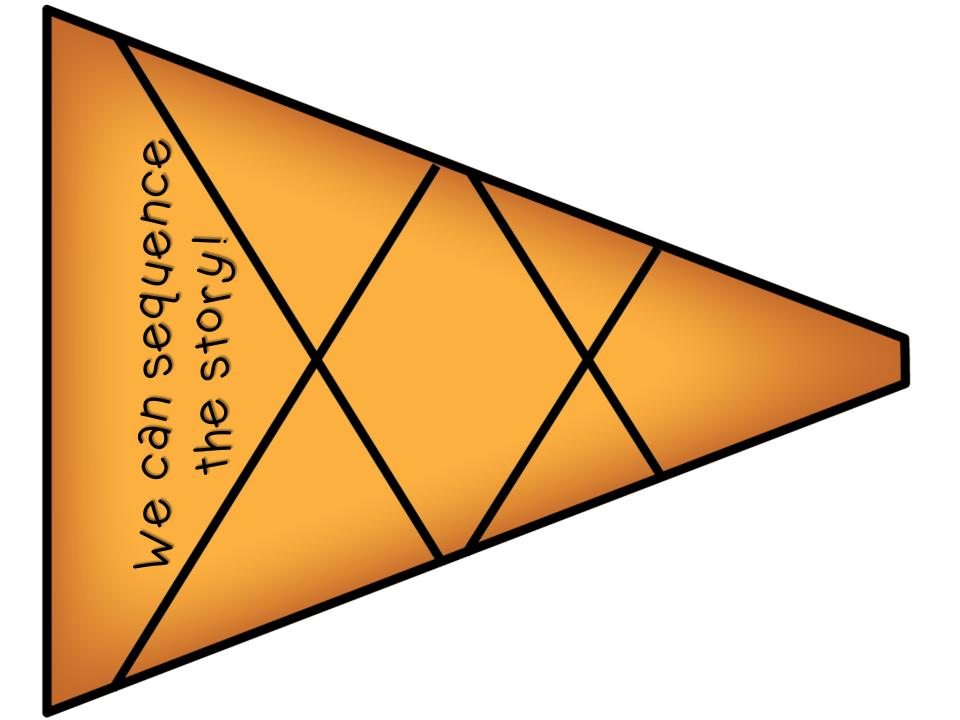













Help Alexander have a better day by making him a BIG ice cream cone! Color the ice cream scoops and cut them out. Glue them in order of how they happened in the story. Go from top to bottom. Alexander made Alexander's mom Alexander found a mess at his forgot to put only breakfast dad's office. dessert in his lunch cereal in his cereal box. Alexander's bath Alexander woke up was too hot and he The dentist found with gum in his hair a cavity in just had to wear his and tripped on his Alexander. railroad train skateboard. pajamas. The shoe store At singing time, was sold out of Alexander sang too blue shoes with loud. At counting time red stripes. he left out 16.

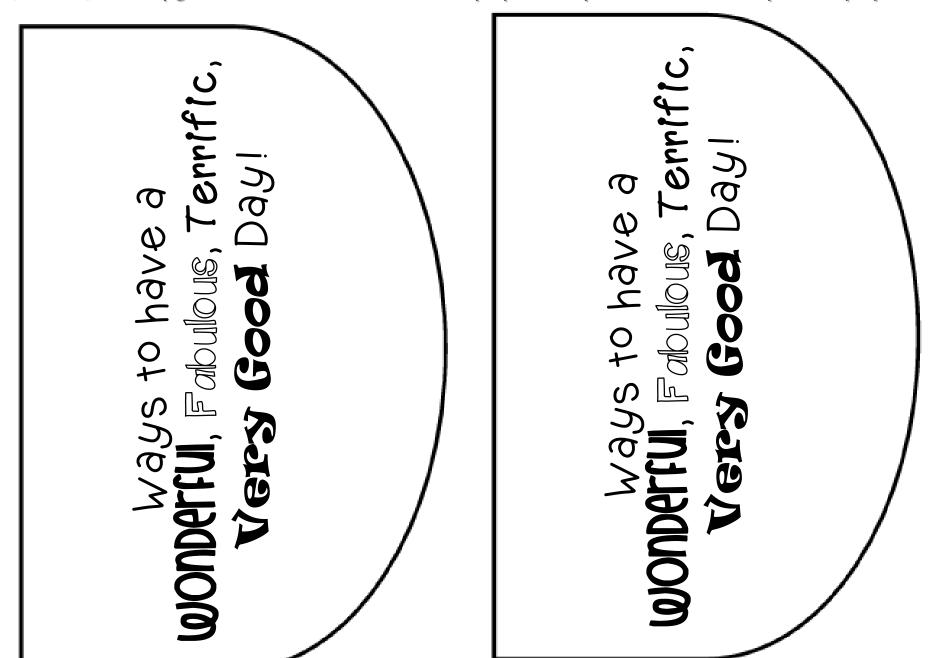


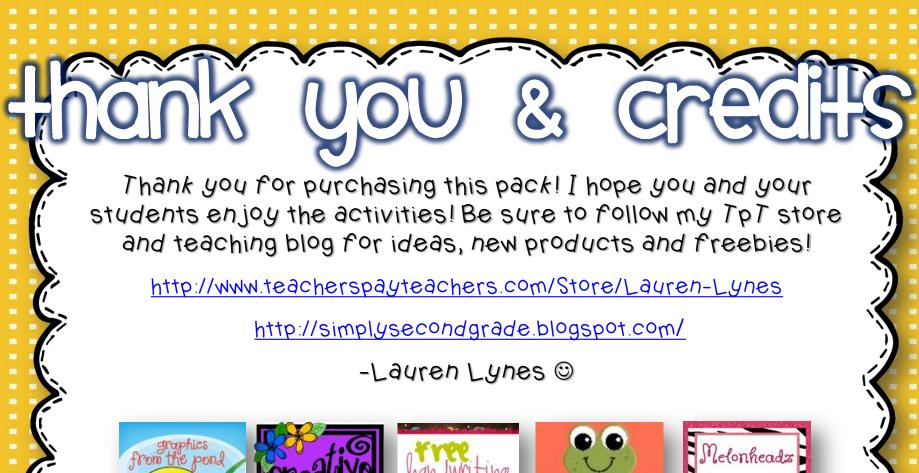
### Ice Cream Sundae Craftivity


Use the templates on pages 38-39 for this craftivity. Students will write a way for Alexander to have a good day on each ice cream scoop. Then they will color each scoop a fun flavor!

Copy the bowls on construction paper or scrapbook paper. Students will glue the ice cream to the bowl. Then, add a plastic spoon for a fun touch!

Alexander had a terrible, horrible, no good, very bad day. Help him have a better day by making him an ice cream sundae. On each scoop of ice cream, write something that would help Alexander have a GOOD day! Then color, cut, and glue















http://www.teacherspayteachers.com/Store/Polliwog-Place http://www.teacherspayteachers.com/Store/Rebekah-Brock